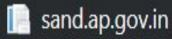
SAND SALE MANAGEMENT & MONITORING SYSTEM (SSMMS)

(Registration proess of General Consumer)

WEB APPLICATION - USER MANUAL

□ Launch the browser and enter below URL. Sand Sale Management & Monitoring System Dashboard Page will be displayed.

www.sand.ap.gov.in



Window will be displayed. To register for consumer registartion click on "REGISTRATION" button.

Welcome To AP Sand Portal

గన్ మోహ

"Welcome to AP Sand Sale Management & Monitoring System.

Consumers are invited to register themselves on the portal for online booking of sand. Based on their requirements Consumers have been classified into 2 categories
General Consumer and Bulk Consumer

Kindly go through the following steps for more details on classification, eligibility and procedure to register & order sand as per your requirement in a seamless manner."

	General Consumer	Bulk Consumer
Definition	Any individual who intends to purchase sand fo domestic/personal use, such as construction of personal house, repairs etc. is classified as "General Consumer".	
Maximum permissible quantity	A "General Consumer" is eligible to purchase a maximum quantity of 500 metric tonnes of Sand in a period of 12 months, provided the required sand quantity is certified by relevant authorities. (Refer "Procedure for Ordering Sand" for more details).	Consumers However, Bulk consumers need to get their required sand
Procedure for Registration	DOWNLOAD ≛	DOWNLOAD ≛
Procedure for Order Sand	DOWNLOAD ±	DOWNLOAD &
Required Documents for order sand	DOWNLOAD ±	DOWNLOAD &
Registration	♣REGISTRATION!	♣REGISTRATION!

CLOSE

- **□** Step 1: Mobile number Verification:
- Enter Consumer Mobile number and Click on "SEND OTP" button. OTP will be sent to entered Mobile number.
 - **Enter received OTP and click on "SUBMIT" button**



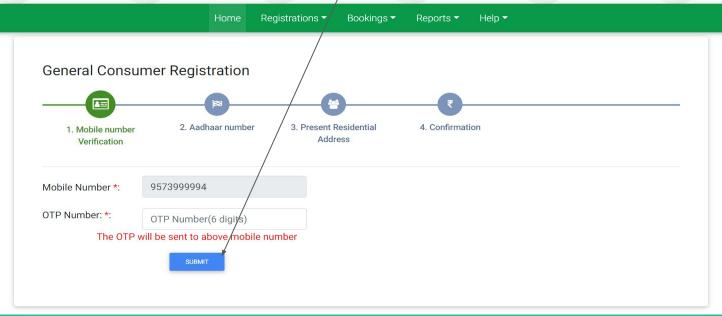


SAND SALE MANAGEMENT & MONITORING SYSTEM(SSMMS)

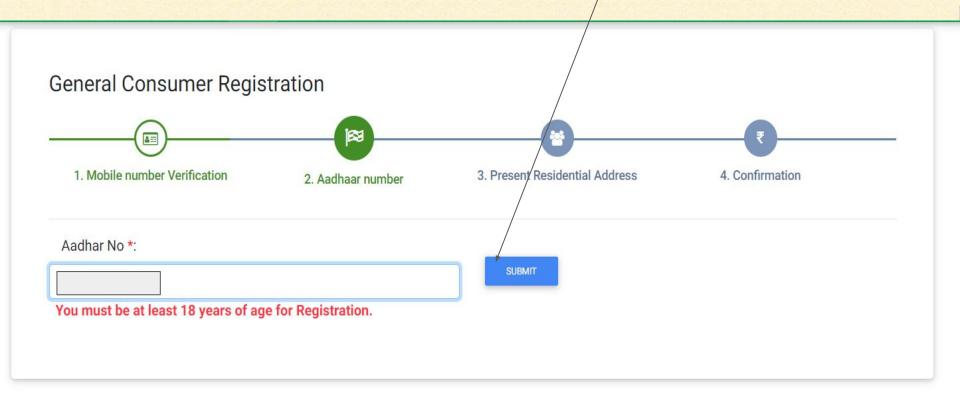
Department of Industries & Commerce

్శీ. పెడ్డి రెడ్డి రామచంద్ర రెడ్డి గారు గౌ.గనుల శాఖ మంత్రివర్యులు ఆంద్రప్రదేశ్ ప్రభుత్వం

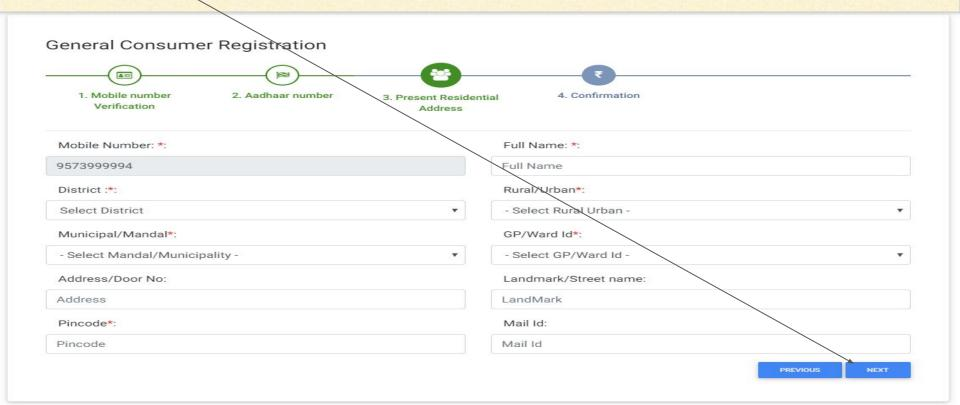




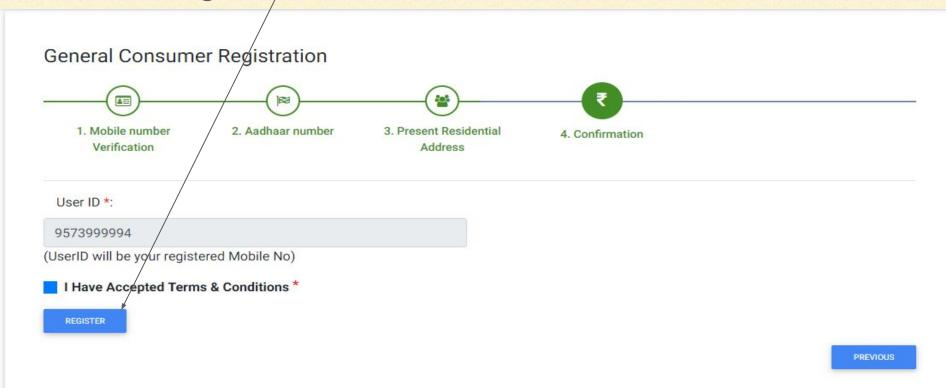
- **□** Step 2: Aadhaar number Verification:
- Enter Consumer Aadhaar number and click on "SUBMIT" button, after successful verification of Aadhaar number residential address module will be displayed.



- **□** Step 3: Residential address:
- Enter Consumer details like Name, District, Rural/Urban, Mandal/Municipality, Grama panchayat/Ward, Address/Door no,Land mark/Street nam, Pincode, Mail Id and click on "NEXT" button.



- **□** Step 4: Confirmation:
- Click on declaration check box, "REGISTER" button will be enabled. To submit the data click on "REGISTER" button. You are registered successfully and User ID will be sent to registered Mobile number.









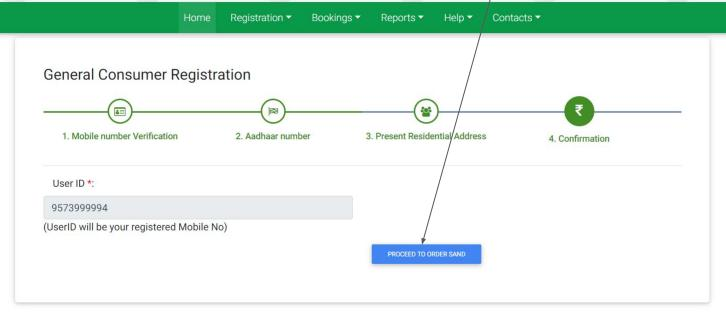


SAND SALE MANAGEMENT & MONITORING/SYSTEM(SSMMS)

Government of Andhra Pradesh

్శీ. పెడ్డీ రెడ్డి రామచంద్ర రెడ్డి గారు గౌ.గనుల శాఖ మంత్రివర్యులు ఆంధ్రప్రదేశ్ ప్రభుత్వం





THANK YOU